Gentrification and Opportunity Zones: A Study of 100 Most Populous Cities with D.C. as a Case Study

Haydar Kurban Howard University

Charlotte Otabor Office of the Chief Financial Officer, Washington, D.C.

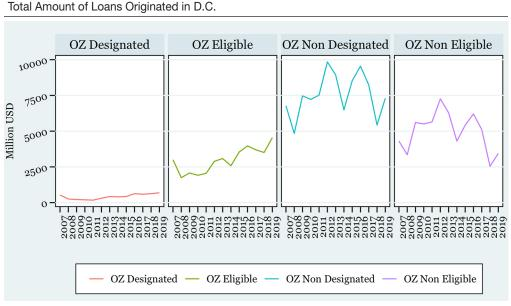
Bethel Cole-Smith Gauri Shankar Gautam Howard University

Correction

The volume 24, number 1 issue of *Cityscape* contained a duplication error for appendix exhibits A1–A10 on pages 174–178. The corrected versions of those exhibits follow.

Appendix

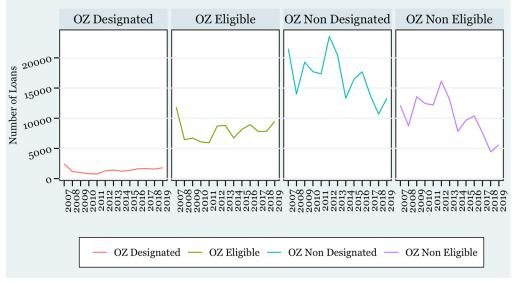
Exhibit A-1



D.C. = District of Columbia. OZ = Opportunity Zone. USD = U.S. dollars. Sources: Consumer Finance Protection Bureau; Federal Financial Institution Examination Council

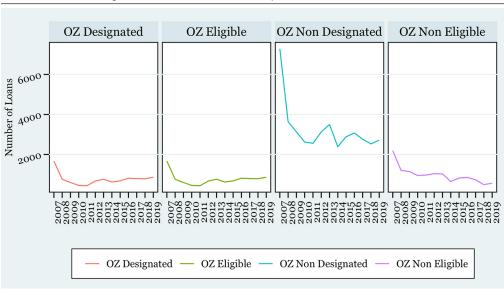
Exhibit A-2

Total Number of Loans Originated in D.C.



D.C. = District of Columbia. OZ = Opportunity Zone. USD = U.S. dollars.

Sources: Consumer Finance Protection Bureau; Federal Financial Institution Examination Council



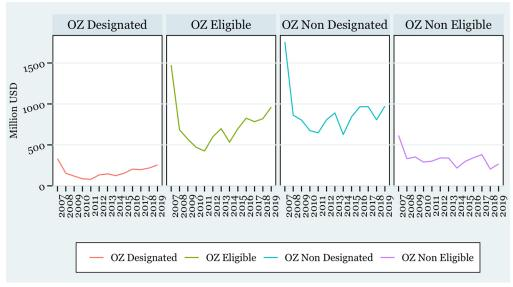
Number of Loans Originated to African-American Population in D.C.

D.C. = District of Columbia. OZ = Opportunity Zone. USD = U.S. dollars.

Sources: Consumer Finance Protection Bureau; Federal Financial Institution Examination Council

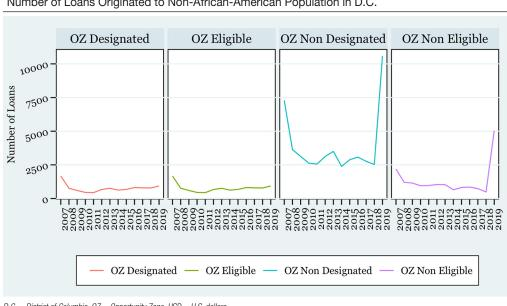
Exhibit A-4

Total Amount of Loans Originated to African-American Population in D.C.



D.C. = District of Columbia. OZ = Opportunity Zone. USD = U.S. dollars.

Sources: Consumer Finance Protection Bureau; Federal Financial Institution Examination Council



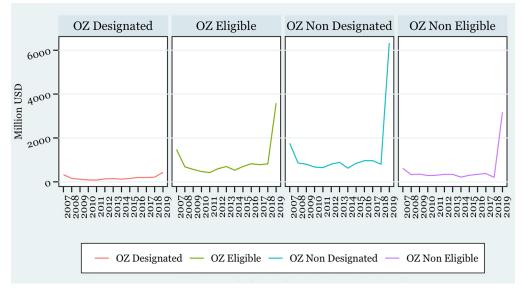
Number of Loans Originated to Non-African-American Population in D.C.

D.C. = District of Columbia. OZ = Opportunity Zone. USD = U.S. dollars.

Sources: Consumer Finance Protection Bureau; Federal Financial Institution Examination Council

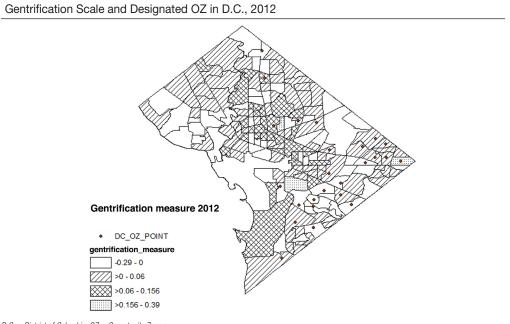
Exhibit A-6

Total Amount of Loans Originated to Non-African-American Population in D.C.



D.C. = District of Columbia. OZ = Opportunity Zone. USD = U.S. dollars.

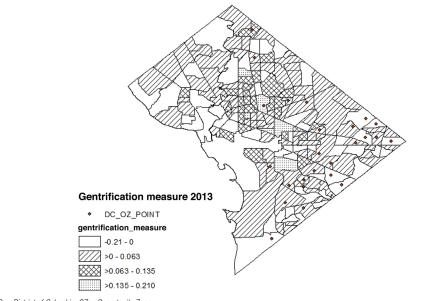
Sources: Consumer Finance Protection Bureau; Federal Financial Institution Examination Council



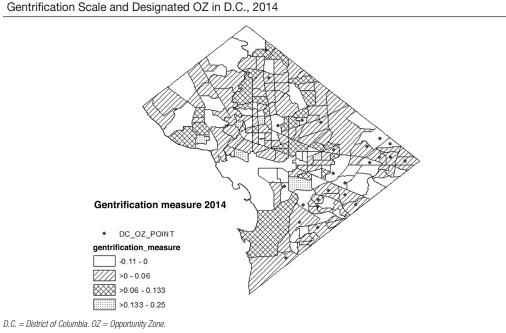
D.C. = District of Columbia. OZ = Opportunity Zone. Source: Author's calculation from American Community Survey data

Exhibit A-8

Gentrification Scale and Designated OZ in D.C., 2013



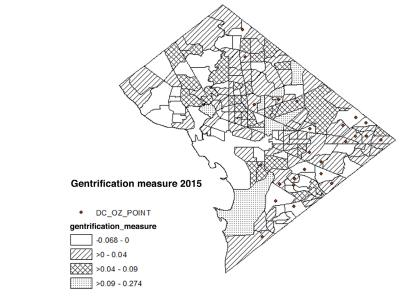
D.C. = District of Columbia. OZ = Opportunity Zone. Source: Author's calculation from American Community Survey data



Source: Author's calculation from American Community Survey data

Exhibit A-10

Gentrification Scale and Designated OZ in D.C., 2015



D.C. = District of Columbia. OZ = Opportunity Zone.

Source: Author's calculation from American Community Survey data